resideo Break units

Braukmann CBU140

Compact Booster Unit - single pump To ensure the quality of potable water according to EN 1717

APPLICATION

Fully automatic, ready-for-connection compact booster unit consisting of a single pump unit and a buffer tank for hygienic separation of drinking water and liquids of category 5 (agricultural businesses, slaughter houses, biological laboratories, sub-surface sprinkling systems) according to EN 1717.

The system has a mechanical float valve at the inlet and can be switched on and off as required. The compact construction allows for installation in narrow supply rooms. The system comes ready to plug in and is equipped with a pump control and a pressure gauge.

A membrane-based pressure expansion vessel to reduce the frequency of operation is included in delivery, it must be installed at the outlet pipework as indicated on the diagram below. The compact booster unit provides separation of category 5 liquids from drinking water supply according to EN 1717.

APPROVALS

- DVGW
- CE
- VA



SPECIAL FEATURES

- Pre-assembled, ready for installation
- No risk of microbial contamination due to hygienic separation of drinking water from non-drinking water
- Easy installation due to modular construction and draining with integrated siphon trap
- Reliable operation due to buffer tank

TECHNICAL DATA

Media				
Medium:	Water			
	Without aggressive, abrasive and solid components			
Flow rate:	up to 4 m ³ /h, 1.1 l/s			
Pumping head:	up to 43 m			
Pressure values				
Switch-on pressure pumps:	2.5 bar			
Max. System pressure pd:	6 bar			
Max. inlet pressure:	x. inlet pressure: 4 bar			
Operating temperatures				
Max. medium temperature:	35 °C			
Specifications				
Inlet flow at 4 bar:	< 1 l/s			
Supply voltage:	230 V AC ± 10%, 50 Hz			

Specifications			
Power consumption in stand-by mode:	2.5 - 3 W		
Max. power consumption:	800 W		
Drive:	Single-phase, a.c. motor 230V, with built-in circuit protector Direct online starting Thermal class F		
Protective class:	IP44		
Weight CBU without water:	approx. 22 kg		
filled with water:	approx. 35 kg		
Weight membrane pressure expansion vessel			
without water:	approx. 2.4 kg		
filled with water:	approx. 5 kg		

Materials

CONSTRUCTION



Monitoring and control unit for the centrifugal pump	-		
Self-priming multi-stage centrifugal pump	-		
Inlet tank with integrated drinking water inlet via mechanical float valve and free outlet according to EN 1717	PE-LLD		
Not depicted components:			
Fastening set for wall mounting, consisting of screws, wall plugs and mounting bracket	Zinkplated steel		
Flexible expansion joint connection PN10 with DVGW-/TÜV approval and 10-year guarantee for the pressure side as well as the drinking water connection (length approx. 30/50 cm)	Stainless steel		
Membrane pressure expansion vessel	Steel		

METHOD OF OPERATION

The self-priming system draws in the pumping medium from an angular tank via the inlet. In this tank there is a water storage of approx 13 Litre, which is automatically filled and refilled from the drinking water network via inlet float valve. The pump is controlled via a pressure switch within the controller at the outlet, it maintains the set pressure by switching the pump during a draw off. The factory setting on the pressure switch is 2.5 bar and the pump over runs for 10

seconds during each operation to reduce the number of on/ off cycles. The device is protected from dry running, it had a check valve in line to prevent backflow into the pump and a pressure gauge indicates the outlet pressure.

TRANSPORTATION AND STORAGE

Keep parts in their original packaging and unpack them shortly before use.

The following parameters apply during transportation and storage:

Value
clean, dry and dust free
5 °C
40 °C
50 % *

*non condensing

Components

INSTALLATION GUIDELINES

Setup requirements

- Install shut-off valves
- Use flexible pressure hoses for connection with the pipelines (included in scope of delivery)
- The installation location should be protected against frost and be easily accessible
- Install membrane pressure expansion vessel downstream of the CBU in an upward position

Installation Example

- If the supply pressure exceeds 4 bar, a pressure reducer has to be connected
- Check pump flow and inlet flow rates if necessary, install a resistance at the outlet to avoid activation of the dry running protection (for detailed information see the installation instruction)

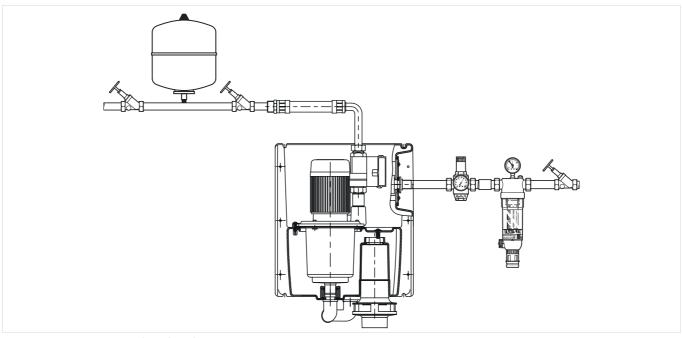


Fig. 1 Installation example of the CBU Compact Booster Unit

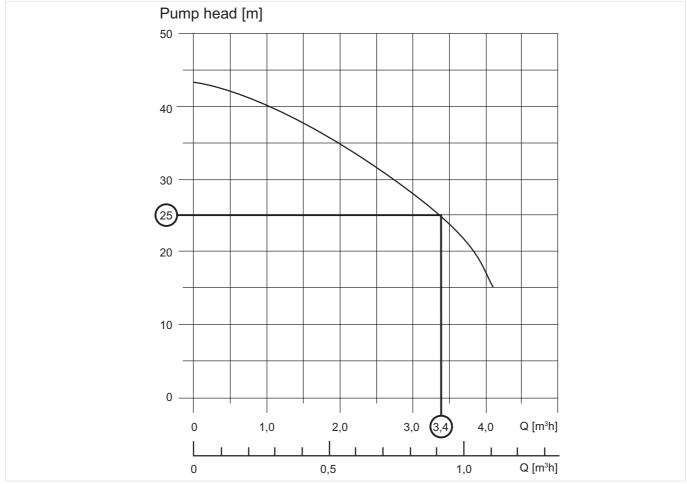
Indicators provided by the LEDs on the pump control unit

- Green operational availability
- Red Lack of water or a fault

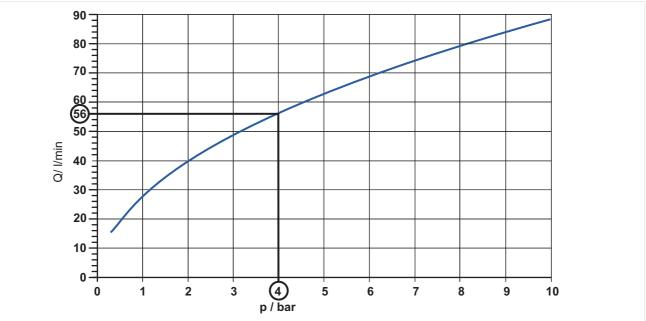
TECHNICAL CHARACTERISTICS

Pressure drop characteristics

Pump Output



Flow characteristics of the inlet valve



Noise expectancy values

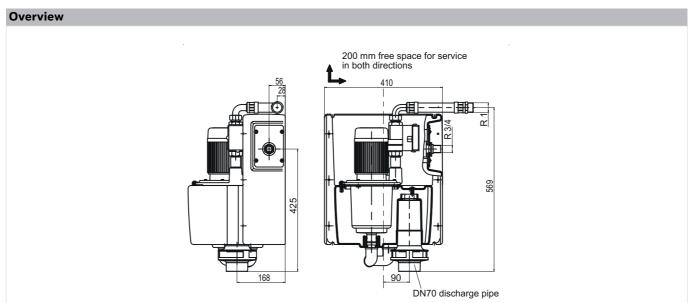
Noise levels based on the systems pumping data result in nearly 55 dB(A).

Installation type

Fixed Installation

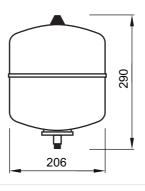
DIMENSIONS

CBU



Membrane pressure expansion vessel

Overview



ORDERING INFORMATION

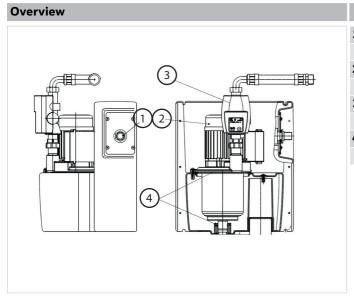
The following tables contain all the information you need to make an order of an item of your choice. When ordering, please always state the type, the ordering or the part number.

Options

CBU140-25A-043 Connection size DN25, Pumping head 43 m

Spare Parts

Compact Booster Unit / single pump CBU140, from 2013 onwards



	Description	Dimension	Part No.	
1	Float valve (complete))		
			18040893-CBU	
2	Pump incl. set of seal elements			
			18041119-CBU	
3	Pump control unit			
			18041125-CBU	
4	Seal set			
			18040824-CBU	



Manufactured for and on behalf of Pittway Sàrl, Z.A., La Pièce 4, 1180 Rolle, Switzerland by its authorised representative Ademco 1 GmbH For more information **homecomfort.resideo.com/europe** Ademco 1 GmbH, Hardhofweg 40, 74821 MOSBACH, GERMANY Phone: +49 6261 810 Fax: +49 6261 81309

© 2020 Resideo Technologies, Inc. All rights reserved.

Subject to change. EN0H-1377GE23 R0420